

CROWN NAPKIN FOLD







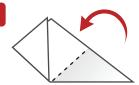
Fold a Vanity Fair® Napkin diagonally to form a triangle.





Turn the folded edge so it faces you. Fold the bottom left corner up to the head of the triangle.





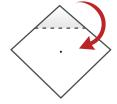
Fold the bottom right corner up to the head of the triangle to form a diamond.





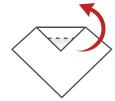
Flip the napkin over.





Fold the top of the napkin down so the point touches the center.





Fold the smaller triangle up so the point rests on the near edge of the napkin.





Flip the napkin over, keeping the folded side on the bottom.





Curl the left and right sides of the napkin up so they meet in the middle and tuck one side into the other.





Stand the napkin up and tug at it as needed to even it up and round it out.

Now you're ready to set your table.

For more decorating tips and napkin folds, visit **vanityfairnapkins.com**

