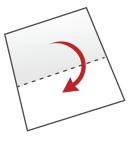


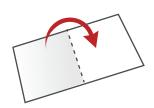
SLIDE NAPKIN FOLD







Fold a Vanity Fair® Napkin in half to form a rectangle.



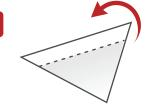
Fold the napkin in half again to form a smaller square.






Fold the square diagonally in half to form a triangle.





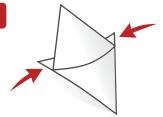
With the open end of the napkin facing you,





fold the top layer back ¾ of the way to form a small triangle on top of a bigger one.





Slightly pinch together the two sides to stand the napkin up.

Now you're ready to set your table.

For more decorating tips and napkin folds, visit **vanityfairnapkins.com**

